# LPA2 & PML2 SERIES 30

TWIN LASER PARTICLE COUNTERS WITH - WATER SATURATION LEVEL AND TEMPERATURE SENSOR OPTIONS

Online and inline options available.
Complete range of test options.
Automatic on-line continuous test facility.
Variable time & test programmes.

22/21/17 RH45 420

- Remote operating capability.
- Phosphate ester compatible product available.
- Optional bottle sampling package.
- Windows<sup>®</sup> based software package included.



# LPA2 & PML2

The experience of designers and users of hydraulic and lubrication systems is that 75% of system failures are as a direct result of contamination. Knowing the cleanliness level of the fluid is the basis for contamination control.

### **Exclusive MP Filtri technology.**

The combination of the two lasers with the unique optics and photodiode package enables the LPA2 & PML2 to give ultra accuracy combined with excellent repeatability.

#### W-Option

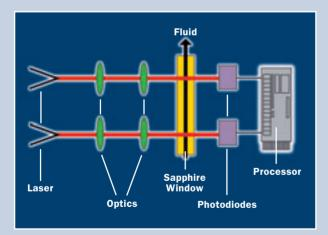
Water Saturation level (RH %) and fluid temperature sensor option.

#### Laser 1

A single point high accuracy laser measures particles of contamination at **4µm**(c) and **6µm**(c) giving ultra accuracy with excellent repeatability.

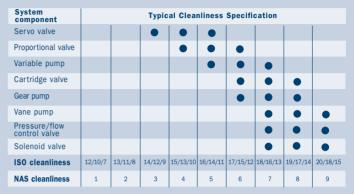
#### Laser 2

Standard accuracy laser specifically designed for system contaminants between **6µm**(c) and **68µm**(c).



The LPA2 gives accurate results of the amounts and sizes of contaminants - instant results. LPA2 is calibrated with ISO Medium Test Dust (MTD) based on ISO 11171:1999 calibration standard. The new MTD has a certified distribution standard verified by NIST (National Institute of Standard and Technology), USA. The LPA2 is designed to meet the new ISO 4406 cleanliness classification code which is a 3-part code, 4 $\mu$ m(c), 6 $\mu$ m(c) and 14 $\mu$ m(c). The LPA2 also provides results in the NAS 1638 and the SAE4059 code.

#### Hydraulic System Component Cleanliness Levels



#### - LPA2

- On line, continuous, & automatic test options
- Portable
- Lightweight
- Strong single case
- "QWERTY" Keyboard
- External alarm socket
- ISO 4406
- NAS 1638
- SAE 4059





# LPA2 PARTICLE COUNTER SERIES 30 Twin Laser System.

## A unique high accuracy, fully portable product. For users of hydraulic, lubrication and transmission systems.

The LPA2 is a highly accurate, portable laser particle analyser that counts and sizes particles of solid contaminants in fluid power systems - on-line to 400 bar, typical test times from 1 minute.

For Mineral Oil Products - operating on-line the following option is available

Moisture Sensor-measuring percentage saturation of water. - %RH (relative humidity).
Fluid temperature measurement.





#### Features

# • The LPA2 is a single case, lightweight product.

The LPA2 is a robust and rugged, fully portable user friendly instrument, particularly useful in field applications where "ease of use" is fundamental.



Extendable feet allows easy viewing of display screen

#### • External alarm socket.

A plug in adaptor (supplied) which allows an external alarm/indicator to be attached.

 Language options as standard.

The LPA2 offers 4 language options as standard (English, Italian, French & German).

#### Monitor + keyboard

The LPA2 features a large LCD screen with a full size QWERTY keyboard, displaying both ISO 4406, NAS 1638 and SAE 4059 code results.



- On-line Testing to 400 bar pressure.
- Phosphate ester compatible products available.

### • Thermal printer + RS 232.

The LPA2 provides a complete printout of results, reporting either in ISO, NAS and SAE codes. These results can be downloaded by RS 232 computer connection.



### • Power (100 + test).

The LPA2 incorporates a large capacity rechargable battery, which can be recharged with 12/24 volt power supply. The LPA2 will perform in excess of 100 tests before recharging is required.

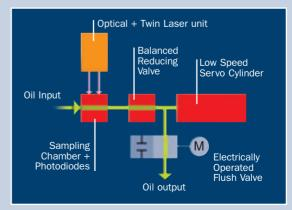
## • Data storage 600 test.

#### Minimess connections.

The LPA2 uses standard minimess connections  $(M16 \times 2)$  to the hydraulic system.

### Electrically operated flush valve.

The LPA2 features an inbuilt flush valve to ensure that each test is a representative sample of the fluid, and that no cross-contamination between tests occurs. With the LPA2 in the continuous mode the flushing cycle is programmed to commence prior to the test, providing an in-line system test condition.



LPA2 - operation.

Features

## SERIES 30 LPA2 & PML2

# • Technology. The LPA2 uses a revolutionary design

The patented fluid handling concept enables it to be use on hydraulic systems up to 400 bar working pressure, however the product has a single action constant low pressure pumping unit to ensure that steady state flow is achieved for every test.

# The LPA2 & PML2 is calibrated with ISO MTD based on ISO 11171.

#### The correlation between particle sizes of ACFTD (old standard) to ISO MTD (new standard) is a follows:

ACFTD (old standard)	ISO MTD (new standard)
1	4
5	6
15	14
25	21
30	25
50*	38
75*	50
100*	68

\* Yet to be confirmed by NIST.

# • The LPA2 incorporates various test options.

#### • ON-LINE (to 400 bar)

#### 1 - Short test

Test result in 1.5 min., total test time 2.5 min. **2 - Normal** 

Test result in 2.5 min., total test time 4.5 min. **3 - Dynamic** 

3 test with result average, total test time 9.5 min.

#### 4 - Continuous

User definable test times and target cleanliness, evels can be set in accordance with requirements. Shortest continuous test time 5 min.

**5** - An electrical plug socket is provided for external alarm signal applications.

#### • BOTTLE SAMPLING

3 test and results average, test results  $4\frac{1}{2}$  min.



#### Hard copy results.

LPA2 #004618 TEST NUMBER 6 11/1/0 16:38 TEST REF MACHINE 1 ISO CODE:-
19/18/13
NAS CODE 10 SAMPLE VOLUME ISML
#m(c) /100ml 4 451977 6 180868 14 53784 21 2864 25 1344 38 240 50 24 68 0

**1 Online-normal** Single test result. ISO 4406 code.



78	/100ml	/100ml	/100ml Mb	da dei
5-15	243929	71687	51546	122387
15-25	17345	2513	1203	7021
25-50	4814	- 531	354	1900
50-100	354	106	11	177
100+	177		35	71

2 Online-dynamic Three test & result average. NAS 1638 code.

IPA2 #04618 TEST NUMBER 10 11/1/0 1657 TEST REF PRESS ND.4 ISO CODE:-
19/18/13
NAS CODE 10 SAMPLE VOLUME 30mL

<b>Just</b>	c) // (Mud	/100al	/100al	AVERAGE
4	80432005			00438873
8	00180873	10192357	00185658	00186296
14	00004980	00004632	00005040	00004584
21	00001352	00001512	30005 454	90001456
25	00000816	00000958	00000588	800005558
38	00000120	08000144	88530000	00000184
50	80000048	80000048	0000048	00000048
58	00000000	00000000	00000000	00000000

3 Online-dynamic Three Test & Result Average. ISO 4406 code.



## Features

#### Remote operation.

By RS 485 interface, please contact MP Filtri for full details.

#### Accreditation.

The LPA2 is CE marked and supplied with an EMS acceptance certificate.

### Maximum protection against environmantal hazards...

The LPA2 case has a special extrusion to take an environmentally sealed mounting panel providing protection against dust and moisture thus allowing safe operation in the field.



## Carry Bag accessory.

A strong lightweight carry bag is available which allows the LPA2 with accessories to be carried easily on-site.



### Optional screen filter.



Recommended for heavily contaminated systems.

#### Bottle Sample Kit Contents:

- •Case
- •Bottle sampler unit
- Power Supply
- •Vacuum Cap
- Disposable Tubes x 50 •Hand Pump and Hose x 10 metre

•Samples Bottles x 3

- •Waste Bottle and Hose x 2 metre
- Sampling Hose 400 mm Printer paper x 2 Rolls
- Pressure Hose 1500 mm
   Test point Adaptor



- Standard Sampling Kit **Contents:** •Case
  - Pressure Hose 1500 mm
  - Power Adaptor
  - •Waste Bottle and Hose x 2 metre
  - •Printer paper x 2 Rolls
  - Test point Adaptor



#### Moisture sensor

The LPA<sup>2</sup> version fitted with the optional moisture sensor module allows both measurement of % saturation of water in oil (Relative Humidity) and temperature.

These are displayed as RH % and °C on the main/test progress screen and on the printed results. Temperature measurement provides a reference temperature for the RH reading.

Due to the temperature gradient existing between the System tapping point and the RH/temperature module, the temperature reading can be 5°C to 10°C less than the actual system temperature, depending on operating conditions.

# SERIES 30 LPA2 & PML2

#### Bottle sampling 110 ml and 250 ml options

Dedicated versions available for mineral oil and phosphate ester applications.



110 ml standard bottle sampler unit incorporates de-aeration facility. Suitable for mineral oil applications only.



250 ml laboratory bottle sampler unit incorporates de-aeration facility. Suitable for both mineral oil and phosphate ester applications.



View of 110 ml bottle sampler

A simple selection of the correct switch will enable the user to choose between **Vacuum** for de-aeration or **Sample** to carry out analysis of the bottle sample.

A highly aerated fluid may lead to inaccurate result when analysed, therefore a de-aeration facility has been incorporated into the bottle sampling units. By evacuating the sampling chamber aeration within the fluid is removed and the fluid is conditioned prior to sampling Any entrained or free air in the oil media at time of bottle Sampling may be shown as part of the particle count. This would lead to inaccuracies of the cleanliness results. As air can be seen as a contaminant.

An example of the difference between an aerated sample and a non aerated sample can be seen in this picture.



It is essential that only sample bottles which have been cleaned to ISO 3722 standard are used. Modern hydraulic systems featuring highly effective filters have fluid cleanliness levels that approach that of the sample bottle itself. The use of un-cleaned bottle can greatly increase the particle counts. ( Please note sterilisation kills bacteria but does not remove particles). Perhaps of even greater concern is the variability in their levels of cleanliness. A sudden increase in contamination could be caused by the sample bottle. This apparent increase could instigate unnecessary corrective action.

# Information taken from BFPA/P5 paragraph 7.6.2 Sample bottles.

MP Filtri UK can supply laboratory standard sample bottles. Part No: .P. 02. These have been cleaned in accordance with DIN/ISO 5884.

The degree of cleanliness has been verified to ISO 3722 with a NAS 1638 cleanliness certification of between Class 00 and Class 0.

The W moisture sensor is not suitable for bottle sampling



## PML2 Series 30 and Series 31

## PML2-W Series 30 and Series 31

- Design 30: Inlet pressure: 2 bar to 400 bar Drain reservoir/system: Atmospheric, zero back pressure
- Design 31: Inlet pressure: 10 bar to 400 bar Drain reservoir/system: Back pressure not exceeding 1 bar

## • In-line particle counter Series 30 and Series 31.

The permanent in-line twin laser particle counter is designed for all hydraulic applications, where continous monitoring is essential. The PML2 incorporates the LPA2 technology and is designed to work continuously and automatically in most hydraulic industries and applications:

The unit contains a pressure switch (not available with Skydrol models), which only permits operation when there is sufficient pressure in the PML2.

## PML2 Features

- •Cast aluminium powdered coated case
- •Continuous self diagnostics
- Standard RS 232
- Eight channel analysis

## • For mineral oil products.

- Moisture Sensor-measuring percentage saturation of water. % RH (relative humidity)
- Fluid temperature measurement.

- •ISO 4406, NAS 1638, SAE 4059 •Test time flexibility
- •Operation by laptop or specified customers protocol
- •Permanently installed

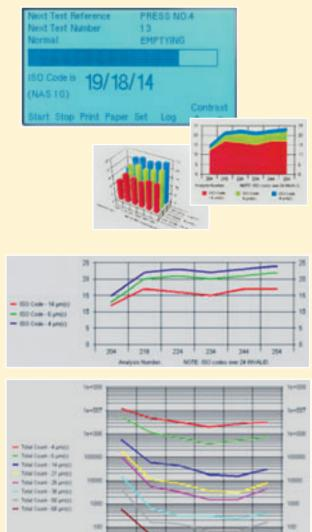


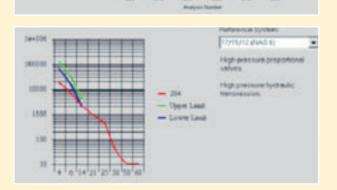
4 Holes 4.3mm dia to suit M4 cap screws

## SERIES 30 LPA2 & PML2

## Software.

Full system trend analysis is available within the accompanying Windows<sup>®</sup> based software package.






-



- CD and interface supplied with LPA & PML for downloading of data to PC.
- Data can be imported and exported to other windows based programmes.
- Long term service records and trend analysis can be monitored.
- Quick and simple filter-keys for easy-to-read selected data.
- Comprehensive contamination analysis report generator.
- Comparison graphs for selected cleanliness codes reference and actual readings taken.
- Other protocols available on request.

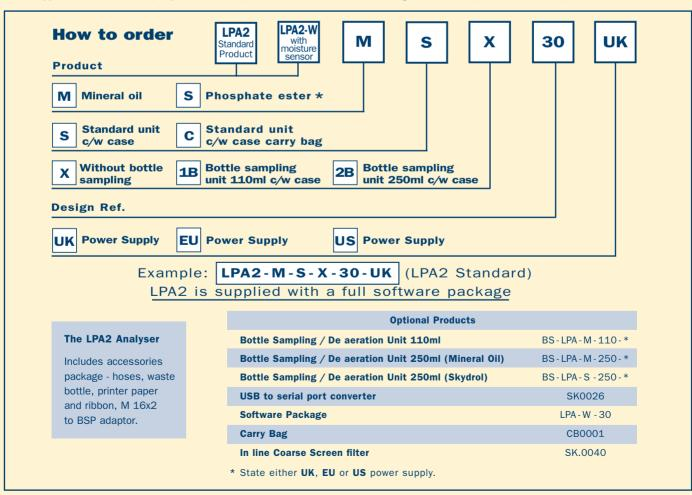


New dedicate Website: hydraulicparticlecounter.com

# Specification LPA2

Technology	Automatic optical particle analyser
Laser package	Twin laser and twin optical diode detectors
LCD display	(back lit)
Sensitivity	>4,6,14,21,25,38,50,68,µm(c), micron range to revised ISO 4406 Standard
Accuracy/repeatability	Better than 3% typical
Calibration	Each unit is individually calibrated with ISO Medium Test Dust (MTD) as based on ISO 11171:1999.
Analysis range	ISO 8 to ISO 24, ISO 4406 Code. (NAS 1638 Code - 2 to 12) (SAE AS 4059- Code 2 to 12)
<b>Report/print format</b>	ISO and NAS codes, with optional individual particle counts
Printer	Fixed head thermal printer 384 dots per line.
LPA2 sample volume	8 ml. (short), 15 ml. (normal), 30 ml. (dynamic), 24 ml. (bottle sampler), 15 ml. (continuous)
Operation	Max. system working pressure - 400 bar. Min. working pressure - 2 bar.
Viscosity range	to 400 centistokes
Operating temperature	+ 5 to + 80°C
Fluid compatibility	Mineral oil & petroleum based fluids, and Skydrol® (consult MP FILTRI for other fluids)
Typical test time	2 mins.
Power	Internal rechargeable battery (mains charger) or external 12/24 volt DC power supply.
Data storage	600 tests
Computer interface	RS 232 communication port
Hose connections	Microbore pressure hose 1.5 m long with minimess fittings (5 m & 10 m lengths available). Quick coupling waste hoses.
Dimensions	Height 210 mm. Depth 260 mm. Width 430 mm. Weight 7.6 kilos
Built in optional product	- W-Moisture sensor measures RH% - relative humidity. Accuracy +or-3% and fluid temperature in $^\circ\text{C}$ - accuracy + or - 3 $^\circ\text{C}$
Optional Product	In line coarse screen unit minimess fitting. 500 micron st.steel cleanable mesh 400bar filter pressure.

Patent app. no. 2354067 - As a policy of continual improvement. MP FILTRI reserve the right to alter the specification without prior notice.



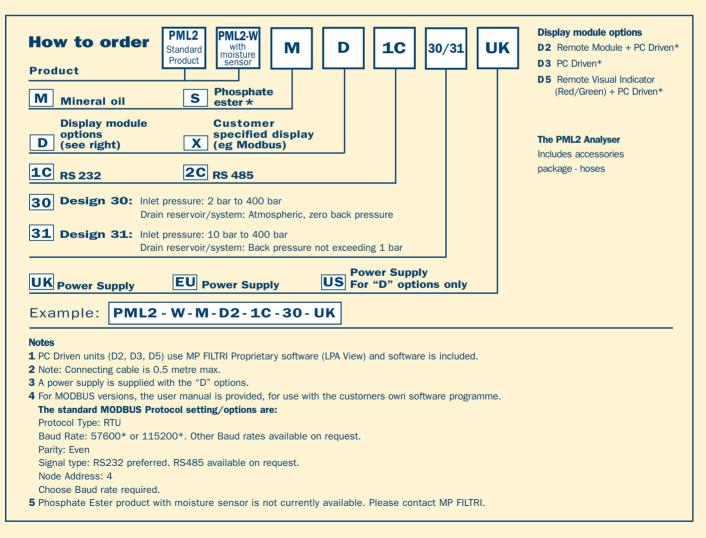
\* The Phosphate Ester product with moisture sensor is not currently available. Please contact MP FILTRI

New dedicate Website: hydraulicparticlecounter.com

# Specification PML2/PML2-W

Technology	Automatic optical particle analyser
Laser package	Twin laser and twin optical diode detectors
Sensitivity	>4,6,14,21,25,38,50,68,µm(c), micron range to revised ISO 4406 Standard
Accuracy/repeatability	Better than 3% typical
Calibration	Each unit is individually calibrated with ISO Medium Test Dust (MTD) as based on ISO 11171:1999.
Analysis range	ISO 8 to ISO 24, ISO 4406 Code. (NAS 1638 Code - 2 to 12) (SAE AS 4059- Code 2-12)
PML2 sample volume	15 ml.
Operation	Max. system working pressure - 400 bar. Min pressure - 2 bar. (Series 30) - 10 bar. (Series 31)
Viscosity range	to 400 centistokes
Operating temperature	+ 5 to + 80°C
Fluid compatibility	Mineral oil & petroleum based fluids, and Skydrol® (consult MP FILTRI for other fluids)
Typical test time	2 mins.
Power	12/24 volt DC power supply.
Data storage	600 tests
Computer interface	RS 232 communication port (Standard)
Hose connections	Microbore pressure hose 1.5 m long with minimess fittings (5 m & 10 m lengths available). Quick coupling waste hoses.
Dimensions	Height 120 mm - Length 275 mm - Width 250 mm - Weight 4.8 kilos
Built in optional product	- W-Moisture sensor measures RH% - relative humidity. Accuracy +or-3% and fluid temperature in $^\circ C$ - accuracy + or - 3 $^\circ C$
Optional Product	In line coarse screen filter minimess fitting. 500 micron st.steel cleanable mesh 400 bar filter pressure.

Patent app. no. 2354067 - As a policy of continual improvement. MP FILTRI reserve the right to alter the specification without prior notice.



## LPA2-W and PML2-W Contamination and Moisture and Temperature

The LPA2-W and PML2-W provides accurate and repeatable measurement of the % saturation of water. RH (relative humidity) Different oils have different saturation levels and % saturation is the best and most practical measurement.

These results can be converted to PPM (parts per million), if the oil type saturation/temperature characteristic is known.

## Measuring water in hydraulic and lubricating fluids

(from North Notts Fluid Power Centre)

# WATER CONTENT

In mineral oils and non aqueous fire resistant fluids water is undesirable. Mineral oil usually has a water content of 50-300 ppm which it can support without adverse consequences.

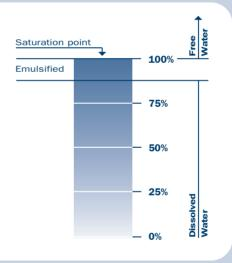
Once the water content exceeds about 500ppm the oil starts to appear hazy. Above this level there is a danger of free water accumulating in the system in areas of low flow. This can lead to corrosion and accelerated wear.

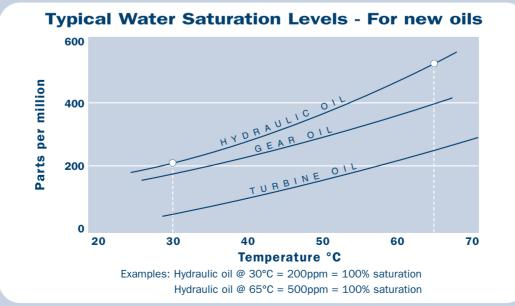
Similarly, fire resistant fluids have a natural water content which may be different to mineral oil.

## **Saturation Levels**

Since the effects of free (also emulsified) water is more harmful than those off dissolved water, water levels should remain well below the saturation point. However, even water in solution can cause demage and therefore every reasonable effort should be made to keep saturation levels as low as possible.

There is no such thing as too little water. As a guideline, we recommend maintaining saturation levels below 50% in all equipment.





## **Applications and testimonials**



SERIES 30





### • The LPA2 Applications in Industry.

**Service** – Accurate monitoring of systems reduces costs attributed to manpower and material shortcomings.

Quality Control – Certifies products to a recognised cleanliness standard.

**Condition Monitoring** – Allows accurate monitoring of high cost processes & installations ensuring system reliability.

**Maintenance Operations** – Used in predictive & preventative maintenance routines to monitor and investigate equipment performance.

**Military Applications** – Accurate system monitoring and performace ensures confidence in a hostile environment.

**Production Development** – The ability to define a specified cleanliness code for manufactured products to customers of hydraulic systems.

#### Typical Applications

LPA2 & PML2 For complete information on the LPA2 and PML2 products please visit website:

hydraulicparticlecounter.com

- Steel Mills
- Paper Mills
- Injection moulding
- Automotive
- Wind Power
- Test Benches
- Lubrication
- Roll Off cleanliness
- Power packs





#### Lufthansa Technik

• The Lufthansa Technik AG hydraulic test centre located in Hamburg, uses the LPA2 for analysis of hydraulic fluids of its Skydrol test benches.



 Prior to completion, each Extec machine is flushed. The LPA2 is used to ensure that the hydraulic systems meet with the required standards



• **DARA** (Defence Aviation Repair Agency) have completed a state of the art Aircraft Servicing Facility at St Athan Wales.

System contamination monitoring is achieved by using an in-line particle counter (PML2) on each service module.

A "Modbus" protocol enables the PML2 to be programmed to communicate with a Programmable Logic Controller. (PLC). This measures and reports the cleanliness of the various aircraft hydraulic systems.



PML2 In-line Paticle Counter



Head Quarter: MP FILTRI S.p.A. Italy Via 1° Maggio, 3 20060 Pessano con Bornago (Milano) Italy Tel. +39.02.95703.1 Fax +39.02.95741497-95740188 sales@mpfiltri.com www.mpfiltri.com

### GREAT BRITAIN

MP FILTRI U.K. Ltd. Bourton Industrial Park Bourton on the Water Gloucestershire GL54 2HQ Phone: +44.01451-822522 Fax: +44.01451-822282 sales@mpfiltri.co.uk www.mpfiltri.co.uk

#### GERMANY MP FILTRI D GmbH

Am Wasserturm 5 D-66265 Heusweiler-Holz Phone: +49.06806-85022.0 Fax: +49.06806-85022.18 service@mpfiltri.de www.mpfiltri.de

#### FRANCE MP FILTRI FRANCE B.P. 65

74501 Evian Cedex Phone: +33.04-50-71-64-80 Fax: +33.04-50-71-73-32 mpfiltrifrance@wanadoo.fr

USA MP FILTRI USA Inc. 2055 Quaker Pointe Drive Quakertown, PA 18951 Phone: +1.215-529-1300

Fax: +1.215-529-1902 sales@mpfiltriusa.com www.mpfiltriusa.com

#### CANADA MP FILTRI CANADA Inc.

380 Four Valley Drive Concord-Ontario L4K 5Z1 Phone: +1.905-303-1369 Fax: +1.905-303-7256 mail@mpfiltricanada.com www.mpfiltricanada.com

#### RUSSIAN FEDERATION MP FILTRI RUSSIA

Sergeya Makeieva str. 9, Building 2, office 15, 123100 Moscow Phone: +7.095-502-5411 Fax: +7.095-205-9410 P.O. Box 44 127562 Moscow mpfiltrirussia@yahoo.com www.mpfiltri.ru

#### CHINA MP FILTRI

P.O. Box 418-008 Shanghai Phone: +86.21-57120700 Fax: +86.21-57127200 sales@mpfiltrichina.com